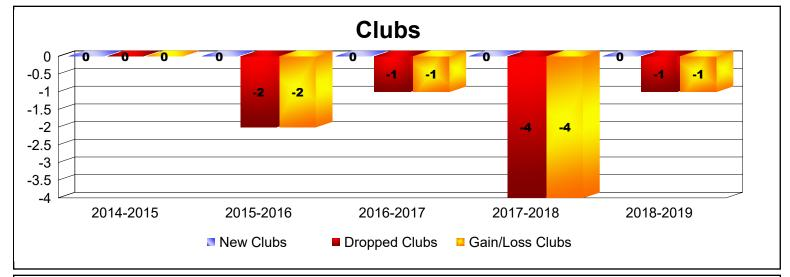
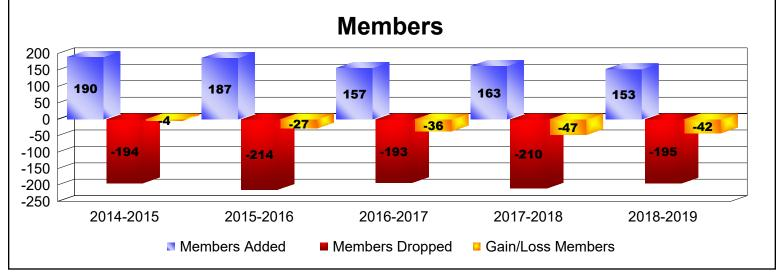
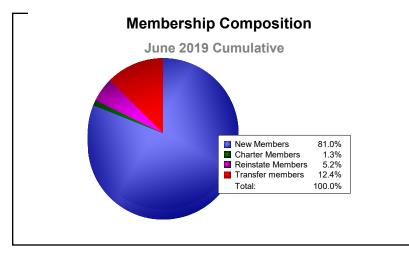
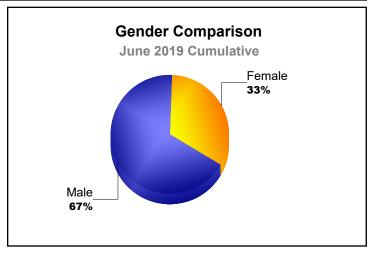
District 201W2 As of June 2019 Cumulative

Year	New Clubs	Dropped Clubs	Gain/ Loss Clubs	New Members	Charter Members	Reinstate Members	Transfer Members	Total Member Added	Total Members Dropped	Gain/ Loss Members
2014-2015	0	0	0	166	0	7	17	190	-194	-4
2015-2016	0	-2	-2	141	4	12	30	187	-214	-27
2016-2017	0	-1	-1	136	1	6	14	157	-193	-36
2017-2018	0	-4	-4	128	2	8	25	163	-210	-47
2018-2019	0	-1	-1	124	2	8	19	153	-195	-42
Average	0	-2	-2	139	2	8	21	170	-201	-31









MBR0065 Page 1 of 1 10/23/2019 1:29:17PM